The Impact of Risk Management on the Financial Performance of the

Commercial Banking Sector in Barbados

Anthony Wood and Shanise McConney

The University of the West Indies, Cave Hill Campus

ABSTRACT

Commercial banks in their role as financial intermediaries utilise their own balance sheets to

absorb the risks of their customers. The risk-return relationship is well known; the higher the

risk incurred, the higher potential returns and indeed probable losses. This paper seeks to

determine the impact of risk management on the financial performance of the commercial

banking sector in Barbados using quarterly data for the period 2000 to 2015. The empirical

results indicate that Capital Risk, Credit Risk, Liquidity Risk, Interest Rate Risk and

Operational Risk have statistically significant impacts on financial performance. The only

risk variable which does not derive this result is Country Risk. In addition, of those variables

which proxy external factors, only GDP Growth has a statistically insignificant influence on

financial performance. Credit risk exerted a negative impact on the banks' financial

performance, thus the banks must ensure they adopt appropriate measures to minimise the

impact of this risk. Higher levels of capital impacted positively on the banking sector's

profitability. However, banks must play close attention to their liquidity management and

identify alternative measures to manage operational risk. They must also closely monitor the

effects of macroeconomic variables on their profitability.

Keywords: Barbados, Commercial Banks, Financial Performance, Risk, Risk Management

JEL Classification: G21, G32

Corresponding author: Anthony Wood; Email: anthony.wood@cavehill.uwi.edu

1. INTRODUCTION

Commercial banks play an integral role in the financial systems of developing nations. In Barbados, commercial banks are the dominant institutions, accounting for approximately 60% of total assets within the financial system which equates to approximately 145% of the country's Gross Domestic Product (Central Bank of Barbados, 2015). Additionally, the Central Bank of Barbados' Financial Stability Report for 2015 highlighted the important role that commercial banks play for other financial institutions in Barbados. The report states that the five banks in operation are the major suppliers of savings and transaction services to these other institutions, and consequently hold large balances on their books for these rival entities. In its present form, any failure in the Barbadian banking system and the likely contagion will have devastating effects on the banks' customers, other financial institutions and ultimately, the Barbadian economy. Given the serious implications resulting from bank failure, the country's commercial bank managers need to be fully conscious of the risks affecting their institutions in order to effectively manage them. Indeed, we are reminded of the devastating effects of the Global Financial Crisis commencing in 2007/2008; a crisis which occurred as a result of excessive risk taking by a few financial institutions. It affected several countries and financial systems across the globe. Many banks and other financial institutions failed, companies folded, hundreds of thousands lost their jobs, multi-million dollar rescue packages were provided to banks and other companies, and some governments defaulted on payments to creditors (Wood and Kellman, 2013). The effects of this crisis are incentive enough for banks to pay more attention to risk management.

Banks are special institutions in that risks are inherent in their operations. Commercial banks in their role as financial intermediaries utilise their own balance sheets to absorb the risks of their customers. The risk-return relationship is well known; the higher the risk incurred, the higher potential returns and indeed probable losses. Like most businesses in operation, profit maximisation is a major objective of banks, especially those which are privately-owned. As banks take on increased risk in pursuit of this profit-maximisation objective, excessive and poorly managed risks could lead to losses which endanger not only the safety of the funds of depositors and investors, but the economy's health as well (Soyemi et al., 2014; Yahaya et al., 2015). Thus, whilst we acknowledge that risks are a necessary part of banking business, it is clear that a balance has to be struck. Commercial banks have to manage their risks in such a way that they are assured financial success.

The objective of this paper is to determine the impact of risk management on the financial performance of the commercial banking sector in Barbados. While studies on the relationship between risk management and commercial bank profitability have been undertaken in many developing countries, there has surprisingly been a dearth of research in this area for Barbados and the wider Caribbean. Studies on the commercial banking sector in Barbados have focused on the development of commercial banking (Worrell and Prescod, 1983; Haynes, 1997; Wood, 2012; Howard, 2013), credit allocation (Codrington and Coppin, 1989; Wood, 1994; Howard, 2006; Craigwell and Kaidou-Jeffrey, 2012; Grosvenor and Lowe, 2014), competitiveness in the commercial banking industry (Craigwell et al., 2006), determinants of non-performing loans (Chase et al., 2005; Greenidge and Grosvenor, 2010; Guy and Lowe, 2011; Belgrave et al., 2012; Grosvenor and Guy, 2013), determinants of noninterest income and its impact on commercial banks' financial performance (Craigwell and Maxwell, 2006), risk management practices (Wood, 1994; Wood and Kellman, 2013), innovation in the banking industry (Craigwell et al., 2005; Wood and Brathwaite, 2014) and performance of the banking sector (Wood and Brewster, 2016). This paper therefore adds to the literature on commercial banking in the Barbadian economy.

The remainder of the paper is set out as follows: Section 2 reviews the relevant literature on the relationship between risk management and commercial bank performance; Section 3 presents an overview of Barbados' commercial banking sector; Section 4 discusses the methodology and associated issues; Section 5 presents the empirical results which are then discussed in Section 6; and the conclusion is provided in Section 7.

2. LITERATURE REVIEW

2.1 Risk Management and Financial Performance: Theoretical Considerations:

There is general recognition in the literature that risk management should be directed at minimising losses within the organisation whilst simultaneously maximising its value. As noted by Fadun (2013), risk management is a process which deals with risks in a manner which minimises the threats or lower tail outcomes of risk and maximises opportunities or upper tail outcomes. Similar views on risk management were provided by Banks (2012) who believes that truly successful companies will be those with the ability to properly manage their exposures in order to achieve maximisation of values and minimisation of costs; and Dionne (2013) who opines that risk management is a set of financial or operational activities

which maximises firm or portfolio value through reductions in costs associated with cash flow variability.

It is well accepted in the literature that there is a positive relationship between risk management practices and performance of firms, that is, good risk management enhances the financial performance of firms. Many reasons have been identified for the beneficial impact on firm performance. First, Stulz (1996) contends that good risk management practices lead to the elimination of costly lower-tail outcomes and reduce the costs of bankruptcy which follows a prolonged period of financial distress. These bankruptcy costs include direct administration costs, the reduced expected present value of the firm, decreases in efficiency due to lowered employee morale, expected difficulties when operations are resumed and less focus on more profitable company areas due to the monopolisation of management's attention on rectifying the bankruptcy issues immediately (Stulz, 1996; Ramos, 2000). Further, firms experiencing financial distress are likely to lose the support of customers, suppliers and investors, with a consequential negative impact on profitability.

Second, risk management can add value through the prevention of the corporate underinvestment problem. A potentially significant cost of financial distress stems from the tendency of financially troubled firms to scale back on or delay new investments to preserve limited internal funds. Such firms also experience grave difficulty in accessing external capital for investment purposes. Thus, firms can create value by establishing risk management programmes which guarantee they have adequate funds or access to capital for the implementation of value-enhancing projects (Servaes et al., 2009).

Third, risk management helps an organisation to meet its objectives, such as reduction in the volatility of cash flow, protection of earnings against fluctuations, and minimisation of foreign exchange losses (Fatemi and Glaum, 2000). Schroeck (2002) proposes that ensuring best practices through efficient risk management result in increased earnings. Others have asserted that risk management reduces tax payments through the stabilising effect on reported income and the convexity of the world's tax codes (Smith, 1995; Stulz, 1996). Finally, Culp (2002) highlights that risk management adds value through reductions of overinvestment, asset substitution monitoring cost and debt overhang.

2.2 Review of Empirical Work

Research on the impact of risk management on the financial performance of commercial banks in developing countries has intensified with the advent of the financial crisis in late 2007. These studies have utilised varying estimation techniques to determine the influence of a range of risk variables on financial performance, measured as return on assets (ROA),

return on equity (ROE), return on capital employed (ROCE), and net interest margin (NIM). Some studies were country specific while others considered groups of countries in a specific region or internationally.

Credit risk is acknowledged as the most important risk facing commercial banks. Thus, some studies have focused exclusively on examining the impact of credit risk management on the financial performance of commercial banks. Studies on commercial banks in Nigeria include Kolapo et al. (2012), Iwedi and Onuegbu (2014) and Uwalomwa et al. (2015). Kolapo et al. (2012) assessed the effect of credit risk on five commercial banks over the period of eleven years (2000 to 2010). The profitability measure was the ROA and the credit risk variables were the ratio of non-performing loans to loans and advances (NPL/LA), ratio of total loans and advances to total deposits (LA/TD) and ratio of loan loss provision to classified loans (LLP/CL). Panel model analysis was employed to estimate the determinants of ROA. The results indicated that the credit risk variables have significant impacts on financial performance: non-performing loans and loan loss provisioning were inversely related to ROA, and loans and advances were positively related to ROA. Iwedi and Onuegbu (2014) investigated the effect of credit risk management on the performance of five deposit money banks over a period of fifteen years (1997 to 2011). Panel data estimation was utilised to regress ROA on the credit proxies, non-performing loans ratio and the ratio of loans and advances to total deposits. The results indicated that both variables have a significant positive influence on financial performance. Uwalomwa et al. (2015) employed panel linear regression to assess the impact of credit risk management on financial performance for the listed banks over the period 2007 to 2011. The findings revealed that while the nonperforming loans ratio and bad debt variables have significant negative effects on financial performance of banks, the impact of the secured and unsecured loan ratio was insignificant. Kithinji (2010) examined the effect of credit risk management on the profitability of banks in Kenya for the 2004 to 2008 period. The findings indicated that the credit proxies, amount of credit and non-performing loans, have insignificant impacts on the profitability of the commercial banks. Gizaw et al. (2015) utilised panel data estimation to assess the impact of credit risk on the profitability of eight commercial banks in Ethiopia for a period of twelve years (2003-2014). The results showed that the credit measures, non-performing loans and capital adequacy, have significant negative influence on profitability, while the impact of loan loss provisioning was positive and significant. Afriyie and Akotey (2013) examined the impact of credit risk management on the profitability of rural and community banks in the Brong Ahafo Region of Ghana. The panel regression model was employed for the estimation

and the review period was 2006 to 2010. The results indicated that non-performing loans have a significant positive impact on profitability, measured by ROE, while the influence of capital adequacy was insignificant. Boahene (2012) also found that credit risk indicators, namely non-performing loan rate, net charge-off rate and pre-provision profit as a percentage of net loans and advances were positive and significantly related with profitability measured by ROE in a study of six Ghanaian commercial banks covering the period 2005 to 2009.

Other empirical studies outside of Africa have established a significant relationship between credit risk and bank performance. For example, Li et al. (2014) investigated the relationship between credit risk management and profitability for forty-seven of the largest banks in Europe from 2007 to 2012. The results indicated non-performing loans have a significant positive effect on both profitability measures (ROA and ROE) and capital adequacy has an insignificant effect on both measures of profitability. Poudel (2012) studied the relationship between credit risk management and commercial bank profitability in Nepal for the 2001 to 2012 period. The results revealed a significant inverse relationship between commercial bank performance, measured by ROA, and credit risk measured by the default rate and capital adequacy ratio. A significant inverse relationship between credit risk and profitability was also obtained by Hosna et al. (2009) in their study of Swedish banks, and Epure and Lafuente (2012) for the Costa Rican banking industry.

Other studies have assessed the impact of a wider range of risk variables on bank performance. Adeusi et al. (2014) investigated the impact of risk management on the financial performance of ten Nigerian banks from 2006 to 2009 using panel data estimation. The explanatory variables considered included proxies for credit, capital and liquidity risks, along with managed funds. The results indicated a significant negative relationship between credit risk and financial performance, measured as ROA and ROE, whilst the capital risk and managed funds variables showed a significant positive influence on financial performance.

Soyemi et al. (2014) utilised cross-sectional Ordinary Least Squares regression to examine the relationship between risk management and financial performance for eight deposit money banks in Nigeria in 2012. The risk variables considered were credit, liquidity, operational and capital. The results showed that credit risk and capital risk have significant positive influence on ROA, whilst only credit risk has significant positive influence on ROE.

Another study on the Nigerian banking industry was undertaken by Olamide et al. (2015). The authors employed an Ordinary Least Squares regression for fourteen banks listed on the Nigerian Stock Exchange for the period 2006 to 2012. Proxies were used for credit, liquidity

and capital risks, along with risk disclosure. The results revealed that risk management has an insignificant relationship with financial performance, measured as ROE.

Hakim and Neaime (2001) examined the relationship between capital, credit and liquidity risks, and profitability measured as ROE for forty-three banks in Lebanon and sixty-two Egyptian banks over the period 1993 to 1999. The findings showed a significant negative impact of capital adequacy on bank profitability in both countries. The credit variable has a significant positive influence on profitability, while the liquidity variable's impact was insignificant across all banks.

Al-Tamimi et al. (2015) examined the influence of credit, liquidity, operational and capital risks on financial performance for eleven Islamic banks in the Gulf Cooperation Council (GCC) from 2000 to 2012. The results indicated a significant negative relationship between capital risk and operational risk when tested against ROE as the financial performance variable. In addition, capital risk was found to be the most important risk to banks in the region followed by operational risk.

Haque and Wani (2015) investigated the relationship between financial risk and financial performance of ten public and private sector banks in India from 2009 to 2013. Employing a Linear Multiple Regression model, the authors found that capital risk and insolvency risk exerted a significant positive influence on financial performance, whilst the impact of credit risk was significantly negative. Further, interest rate risk and liquidity risk showed an insignificant positive relationship with financial performance.

Drzik (2005) also highlighted the importance of risk management. His results indicated that investments into risk management by financial institutions in the USA after the 1991 recession helped to lower earnings and loss volatility during the 2001 recession. When bank performance was compared between the two recessionary periods, the analysis showed that due to superior capacity to measure and manage risk by 2001, risk-taking decisions were enhanced, bank credit portfolios were better diversified, pricing was improved and risk transfer through the use of capital markets was greater. These improvements translated to fewer losses and better risk-adjusted returns.

While previous studies utilised secondary data, Ariffin and Kassim (2011) collected primary data through questionnaires in their examination of the relationship between risk management practices and financial performance of eight Islamic banks in Malaysia. The results showed that banks with better risk measuring and monitoring practices recorded higher ROAs. Also, banks with higher ROE tend to practice better internal control practices.

Outside of risk, there are other bank-specific factors which may have an impact on banks' financial performance or profitability. These factors, which exemplify a bank's internal characteristics, include but are not limited to bank size, bank age, productivity growth and capital structure. Researchers have also considered the impact of external (environmental) or macro factors on banks' financial performance. With regard to the external factors, the most widely used are interest rates, economic growth, inflation, financial market structure (represented by regulatory conditions or concentration) and ownership structure.

Javaid et al. (2011) utilised the Pooled Ordinary Least Squares (POLS) method to analyse the internal determinants of the top ten Pakistan banks' profitability over the period 2004 to 2008. The results indicated that bank size has a significant negative effect on ROA, while the capital ratio and asset composition variables have significant positive influence on ROA. The liquidity proxy was found to have an insignificant effect on bank profitability. Another study on Pakistan was undertaken by Dawood (2014) who evaluated the impact of cost efficiency, liquidity, capital adequacy, deposits and bank size on the profitability of twenty-three commercial banks over the period 2009 to 2012. The results revealed that cost efficiency and liquidity have significant negative influence on ROA, while capital adequacy has a positive and significant impact on ROA. However, the other variables deposits and bank size did not demonstrate any significant influence on profitability.

Ani et al. (2012) undertook an empirical assessment of select internal determinants of profitability for fifteen Nigerian banks over a ten-year period from 2001 to 2010. The results revealed that the capital ratio and asset composition have significant positive influence on ROA, while the impact of bank size was found to be insignificant. Similarly, Almumani (2013) examined the bank-specific factors determining profitability of thirteen Jordanian commercial banks listed on the Amman Stock Exchange over the 2005 to 2011 period. The major outcome of the study was that the cost management variable has a strong negative influence on bank profitability, measured as the ROA. The other variables liquidity, credit composition, credit risk, capital adequacy and bank size did not show any significant effect on profitability.

Some early studies provided mixed results when the impact of various internal and external determinants of bank performance was examined. Molyneux and Thornton (1992) executed a study based on previous methodologies employed by Short (1979) and Bourke (1989). The authors examined the determinants of bank performance for a pooled sample of eighteen countries across Europe from 1986 to 1989. The results indicated a statistically significant positive relationship between return on capital and concentration. A positive relationship was

also revealed between return on capital and nominal interest rates. Furthermore, there was a statistically significant positive relationship between government ownership and return on capital, which is contrary to the findings of Short (1979) and Bourke (1989). As it relates to asset-based returns, Molyneux and Thornton (1992) found that capital ratios and nominal interest rates were positively related to profitability. These results coincide with the findings of Bourke's study. In addition, government ownership and staff expenses have a positive influence on profitability and concentration has a statistically significant positive influence on profitability in that sample. Alternatively, liquidity was found to have a weak inverse relationship with profitability.

Demirguc-Kunt and Huizinga (1999) used bank-level data for the period 1988 to 1995 for eighty countries to study the determinants of bank profitability. The variables used encapsulated bank characteristics, bank taxation, macroeconomic determinants, financial structure, deposit insurance regulations, and legal and institutional indicators. The findings highlighted that banks were less profitable when they have high levels of non-interest earning assets and when deposits are their main source of funding. International ownership usually translated to higher profitability for banks in developing countries whilst the relationship was opposite for industrialised nations. From an examination of the effects of the macroeconomic variables, there was a positive relationship with inflation and profitability. High real interest rates were also associated with higher profitability, especially in developing countries. Furthermore, lower market concentration usually led to lower profits and banks which operate in sectors with higher competition were also less profitable.

Athanasoglou et al. (2005) examined bank-specific, industry-specific and macroeconomic determinants of bank profitability for an unbalanced panel of Greek banks over the period 1985 to 2001. The findings showed that capital and productivity were positively related to profitability whilst credit risk and expenses management have the opposite relationship. Size is the only firm-specific variable tested which does not have a statistically significant impact on profitability. From an industry perspective, ownership status and concentration were also found to have an insignificant impact on profitability for the review period. Finally, the macro-determinants of inflation and cyclical output were found to have positive and significant effects on the financial performance of the banking sector.

Flamini et al. (2009) investigated the determinants of commercial bank profitability in fortyone countries across Sub-Saharan Africa for the period 1998 to 2006. As it relates to bankspecific variables, the study focused on measures of credit risk, activity mix, capital, size and market power. The results showed that higher profitability is concurrent with larger banks, activity diversification and private ownership. The study also examined macroeconomic determinants of profitability, more specifically cyclical output and inflation, which have a significant and positive effect on bank profitability.

In examining the Caribbean, only one similar study was found. Moulton (2011) assessed the bank-specific and macroeconomic determinants of bank profitability in Jamaica. A Generalized Method of Moments technique was applied to a panel of fifteen banks using quarterly data over the period 2000 to 2010. The results indicated that the bank-specific variables: bank expenditure, bank capital, credit risk and size have significant negative influences on profitability measured as ROA, while non-interest income and the market structure variables were found to have significant positive impacts on ROA. Regarding the macroeconomic variables, improvements in the stock market, economic growth and inflation have significant positive influences on banks' profitability. There was also evidence of persistence of profitability through the significantly positive coefficient of the lagged endogenous variable, ROA(-1).

2.4 Summary of Literature Review

Risk management helps in adding value to the firm by either reducing costs and/or increasing revenues, thus impacting the firm's financial performance.

Emerging from the literature review is the observation that there are critical factors separate to risks which impact commercial bank performance. These factors are generally categorised as internal determinants (size, structure and internal efficiencies) and external determinants which tend to be macroeconomic variables that exert some influence on the operating environment of commercial banks and by extension their performance.

3. COMMERCIAL BANKING IN BARBADOS

Commercial banking began in Barbados with the establishment of the Colonial Bank (later to become Barclays Bank) in 1837. Indigenous banking began in 1978 with the opening of the Barbados National Bank. Today however, the banking system is dominated by foreign-owned banks with headquarters in Canada, and Trinidad and Tobago.

The banking industry in Barbados conforms to the theoretical requirements of oligopoly: only a few firms in the industry so that the actions of one can affect the profits of another; bank deposits and loans are homogenous commodities and the number of banks is restricted by barriers to entry like the dominant position of established banks and financial regulations

(Wood, 2012). Commercial banks dominate the financial system, accounting for 60% of total assets, 80% of total deposits and 72% of all lending (Central Bank of Barbados, 2014).

Since 2002 a series of changes have taken place in the banking sector resulting in the merger and acquisition of some commercial banks. As at 2017 the commercial banks licensed to operate in Barbados were the Bank of Nova Scotia, CIBC FirstCaribbean Bank (a merger of Barclays Bank PLC and Canadian Imperial Bank of Commerce (CIBC)), First Citizens Bank (Barbados) Limited (formerly Bank of Butterfield), Republic Bank (Barbados) Limited (formerly the Barbados National Bank), and RBC Royal Bank (Barbados) Limited (a merger of Royal Bank of Trinidad and Tobago (RBTT) and Royal Bank of Canada).

Over the years, the commercial banks have invested heavily in technology. The automatic teller machine (ATM), telebanking and internet banking services are among the advances which have made banking more convenient for all ages. Also, there has been a rapid increase in the use of debit and credit cards, especially for security purposes (Wood and Brathwaite, 2014). These advances have improved the productivity and efficiency in commercial bank operations by lowering the cost per transaction, increasing the speed of transactions and reducing the possibility of human error (Wood and Brewster, 2016). In a study on ATM usage and productivity in the Barbadian banking industry over the period 1979 to 2001, Moore et al. (2003) found that after the technology was fully implemented and was being used effectively, the productivity gains for the banks ranged from 3% to 17% in a given year. In another study on innovation and efficiency, Craigwell et al. (2005) found that the average Barbadian bank was relatively efficient when compared with their international counterparts and that bank size, financial innovation and income growth were the most important determinants of efficiency within the banks.

The issue of competitiveness within the Barbadian banking industry was addressed by Craigwell et al. (2006). Using panel data for the 1991 to 2004 period, the authors provided evidence that competition increased for the period 1991 to 2002 and again in 2004. Also, competition declined in 2003, which the authors attributed to the reduction in the number of banks due to merger and acquisition activity. Other research has focused on competition from non-bank financial institutions. Craigwell et al. (2006) placed emphasis on developments such as the establishment of the Barbados Stock Exchange (BSE) and advances in the mutual fund and credit union industries. However, given the rapid growth in the credit union industry, Belgrave et al. (2006) chose to investigate the interaction between bank activities and credit union activities during 1994 to 2000. The conclusion drawn was that the entities were not in direct competition with each other. This meant that despite the challenge posed

by credit unions to commercial banks, especially due to similarities in products offered, banks still remained dominant in the sector.

Another development shaping the banking sector was the establishment of the Central Bank of Barbados (CBB) in 1972. The Central Bank of Barbados is the chief regulator of the banking system in Barbados. Within its mandate for prudential regulation, the CBB monitors the operations of the commercial banks (and finance companies, merchant banks and trust companies) on the basis of the Financial Institutions Act 1997. It also has responsibility for the regulation of international or offshore banks on the basis of the Financial Services Act 2002 (Wood and Clement, 2015). Over the years the CBB has implemented many policies. For example, credit controls were employed to reduce the risk to export-oriented sectors (Worrell and Prescod, 1983); minimum requirements were set relating to capital and reserves (Haynes, 1997); and interest rate policies and foreign exchange controls were also issued to commercial banks. The CBB was aware of emerging risks and implemented these regulatory requirements to curtail possible negative outcomes, ensuring the banking sector's stability.

In the area of lending, commercial banks dominate the financial system. Since 2000 most of the credit extended by the banks went to the personal sector, followed by tourism, distribution, professional and other services, and the government. Loans are heavily collateralized. Wood (1994) reported that in 1991 about 99% of loans allocated by the foreign-owned commercial banks were secured by some form of collateral and Howell (2014) found there was no material change in the situation in 2013.

The impact of the global financial crisis on the performance of the commercial banking sector was examined by Wood and Brewster (2016). The analysis showed that the Barbadian financial sector did not experience the adverse effects of the crisis directly because of its lack of integration with the international financial system. However, the economy was plunged into recessionary conditions. There was declining export performance, especially in the heavily-reliant tourism sector; reduced foreign capital inflows; declining remittances flows; increased unemployment; shrinking government revenues and larger fiscal deficits; and a surge in the level of government indebtedness (Downes et al., 2014). The harsh economic circumstances introduced higher levels of uncertainty in the economy and a greater level of risk aversion among the household and business sectors. The resulting impact was a decline in loan demand and supply, increase in loan delinquency and weakened credit quality, thus leading to decreased profitability and performance of the banks.

4. METHODOLOGY AND DATA ISSUES

The paper investigates the impact of risk management on the financial performance of the commercial banking sector in Barbados. We utilise a multiple regression model which includes a number of risk variables and other factors which might influence the banks' financial performance. The estimated model is of the following form:

$$ROA = f(X_1, X_2, X_3, X_4, X_5, X_6, X_7, X_8, X_9, X_{10})$$

where ROA is return on assets, the measure of financial performance and is the ratio of net income to total assets; X_1 is credit risk, CREDRISK, measured using the non-performing loans (NPL) ratio, which is a ratio of total non-performing loans to total loans; X_2 is capital risk, CAPRISK, proxied by the capital ratio which is total capital as a share of total assets; X_3 is operational risk, OPERISK, proxied by the cost to income ratio which is operating expenses as a proportion of gross earnings; X_4 is liquidity risk, LIQRISK, measured through the loan to deposit ratio; X_5 is interest rate risk, INTRISK, which is the percentage change in net interest margins; X_6 is country risk, CTYRISK, measured by the ratio of commercial bank foreign assets held by countries with good credit ratings as determined by Moody's to total foreign assets of the commercial banks; X_7 is GDPGR, which is indicative of the country's economic growth; X_8 is inflation rate, INFL, calculated using the consumer price index; X_9 is prime lending rate, BLR, which is a measure representing interest rates; and X_{10} is the logarithm of the country's money supply, MSUP, which is representative of market growth/competition.

The data used were obtained from the Central Bank of Barbados and consisted of various ratios, the sector's aggregated income statements and balance sheets. Data were also sourced from the Central Bank of Barbados Statistical Database, particularly on the macroeconomic variables.

The review period of 2000 to 2015 was chosen because it encapsulates a period of booms and crises in the Barbadian economy. Furthermore, it captures a time when the attitude toward risk management was changing for both the commercial banks operating in Barbados and their regulator (Wood and Kellman, 2013). For these reasons, it will be interesting to test the impact of risk management on the financial performance of the commercial banks.

Manual variable calculation was done with the assistance of Microsoft Excel and the econometric model was estimated using the Eviews 8 package. Descriptive statistics were derived in order to summarise the data with the generation of means, standard deviations, minimum and maximum values. The correlation matrix for the variables was also examined.

The choice of variables for the econometric model was heavily influenced by the literature review, particularly the research undertaken on the Barbadian banking sector which highlighted key sector features. Similar to the majority of cited studies, ROA is the measure of financial performance. This ratio indicates how profitable a bank is relative to its assets and illustrates how well management is employing the bank's total assets to make a profit.

The study by Wood and Kellman (2013) was extremely useful as it specifically identified the main risk exposures faced by Barbadian commercial banks. These risks: credit, operational, country/sovereign, interest rate, liquidity and market risk are the exposures that risk managers in Barbados paid attention to and had systems in place to actively measure and manage. The findings of the paper also indicated that the commercial banks believe that risk management has an impact on their financial performance and is part of the main business of the bank. However, in our analysis we discounted market risk given the close relationship between market risk and interest rate risk, and the fact that the Barbadian commercial banking sector is very limited in its trading of commodities, equities and foreign exchange which limits market risk (Central Bank of Barbados, 2011).

The risk ranked most important by Barbadian banks is credit risk (Wood and Kellman, 2013). The non-performing loans ratio highlights the proportion of the entire loan portfolio which is in default due to borrowers not making their payments. The ratio naturally indicates commercial banks' settlement risk which affects their anticipated cash flows since banks depend heavily on this interest income. Hence, commercial bank profitability is expected to be adversely affected by credit risk.

Despite capital risk not being prioritised by the industry according to Wood and Kellman (2013), we thought it necessary to include the variable in the model. Barbadian banks have been long characterised as well capitalised. The industry has consistently recorded capital adequacy ratios (CAR) well above the BASEL recommended 8%. Banks with strong capital positions can pursue business opportunities more aggressively and are better able to deal with issues regarding unexpected losses; this therefore contributes positively to profitability (Athanasoglou et al., 2005). In trying to determine the relationship between CAPRISK and ROA, a limitation arose. The Central Bank of Barbados only started to capture CAR in 2005, thus leaving a fair portion of the review period without data points. Ultimately, the capital ratio was the chosen variable to capture capital risk as was done in other studies, with the limitation of not adjusting assets for risk.

Christie-Veitch (2004) deduced that the framework was not present to properly manage operational risk in Caribbean banks. This conclusion provides further support for the threat of

operational risk to the Barbadian banking industry. The cost to income ratio signals how banks are handling their expenses relative to profits and essentially highlights their expense management. The more efficiently the expenses are managed, the less costly it is for the bank which results in increased profitability. Therefore, the anticipated impact of operational risk on financial performance is negative.

Liquidity risk was not ranked highly as a major risk exposure to the sector but it was actively managed according to the research by Wood and Kellman (2013). The Barbadian banking industry has long been described as very liquid due to the persistent excess liquidity within the system. This makes it necessary to examine the impact that this feature has on the financial performance of the commercial banks in operation. The loan to deposit ratio reflects the utilisation of funds policy of the banks as it measures the proportion of deposits used for loans. An increase in this ratio will enhance profitability provided that effective management of the loans portfolio is being achieved. Conversely, when banks hold excessive amounts of liquidity it comes at a cost, thereby impacting on profitability in an adverse manner.

We utilise the percentage change in net interest margins to capture interest rate risk. The net interest margin is a ratio which accounts for interest income less interest expense in relation to average earning assets and as such allows analysts to examine the interest spread as a proportion of earning assets. Following Tafri et al. (2009) and Haque and Wani (2015), we anticipate that INTRISK will impact positively on the financial performance of banks.

Based on our proxy for country risk (ratio of commercial banks foreign assets held by countries with good credit ratings as measured by Moody's to total foreign assets of the commercial banks), we expect that CTYRISK will impact positively on bank profitability. When the ratio increases, it means that the banking sector's foreign assets to be serviced are held with increasingly more investment grade countries. This results in the risk of default from these countries being lower due to the high credit rating. This is indicative of lower possibility of disruptions in anticipated cash flows from entities in these countries which results in more secure and increased profitability of commercial banks.

The control variables, GDPGR and INFL, have been popular macroeconomic variables used when examining determinants of bank profitability. These variables normally relate to bank profitability positively. GDP growth rate is a signal of improvement in the country's economic performance. As the growth rate increases, there is higher demand for interest and non-interest activities. This increased demand for banking activities leads to higher profitability for these entities. This profitability is further secured due to the fact that during periods of economic growth, the instances of loan default are reduced which ensures

profitability. With regard to inflation, increases in inflation prompt commercial banks to raise their lending rates in order to maintain their incomes. Due to the increases in lending rates, profit margins will widen and ultimately increases in financial performance or profitability occur. Thus, the influence of both GDPGR and INFL, on ROA, is expected to be positive. The same positive impact is expected to be found for the measure for real interest rates, BLR. This relationship was confirmed by Demirguc-Kunt and Huizinga (1999) who found the result was especially robust for developing countries as demand deposits usually pay extremely low rates. The final control variable, MSUP, is market growth/competition. Growth in money supply can lead to market growth which in turn stimulates competition. The increased competition may result in banks exhibiting riskier behaviour in the pursuit of profits which actually decreases profits (Molyneux and Thornton, 1992). Thus, the impact of MSUP on financial performance is anticipated to be negative.

5. EMPIRICAL RESULTS

The summary statistics and trends for the variables are presented in Table 1 and Figures 1 to 10 in the Appendix, respectively.

5.1 Descriptive Statistics

Table 1 showing summary descriptive statistics

Variable				Std.			
	Mean	Maximum	Minimum	Dev.	Observations		
ROA	0.014	0.021	0.007	0.004	64		
CREDRISK	0.079	0.139	0.024	0.034	64		
CAPRISK	0.069	0.101	0.024	0.023	64		
OPERISK	0.599	0.823	0.300	0.067	64		
LIQRISK	0.632	0.756	0.492	0.063	64		
INTRISK	0.002	0.202	-0.172	0.076	64		
CTYRISK	0.699	0.975	0.247	0.197	64		
GDPGR*	-0.035	3.052	-4.971	1.256	64		
INFL*	3.844	9.432	-1.061	2.688	64		
BLR*	8.604	10.450	7.250	0.949	64		
MSUP	14.851	15.228	14.139	0.295	64		

^{*} Figures input as percentages

The Barbadian banking industry has consistently recorded profits over the period 2000 to 2015. However, despite this profit persistence, in the latter years of the review period the

sector experienced a general decline in profitability due to the challenging recessionary conditions of the 2007/2008 global financial crisis. ROA was at its highest at the start of the period, in the second quarter of 2000, recording 2.1% as seen in Figure 1. Conversely, the sector was only able to achieve returns of 0.7%, its lowest ROA, in the last quarter of 2014. Since that relative poor performance, the sector has been able to benefit from an upswing in profits for 2015. This recovery is attributed to improvements in credit quality and a widening of the interest rate spread (Central Bank of Barbados, 2015). Overall, the sector has benefitted from an average return of 1.4% shown in Table 1.

CREDRISK as measured by the NPL ratio indicated that for every one hundred loans, roughly eight were non-performing. Overall, this figure was encouraging given the grievous economic conditions the sector faced. From the latter months of 2004 onwards, NPLs trickled downward to below the mean ratio of 7.9% as shown in Figure 2. This steady decline could be due to the credit boom the sector experienced from 2004 to 2007. Ultimately, the sector recorded its minimum credit risk of 2.4% in 2009. However, since that period NPLs rose drastically and continued to worsen until it reached its peak in 2013. The sharp spike in the ratio in 2010 was due to the non-performance of two large loans in the real estate and hotel sectors (Central Bank of Barbados, 2011). Furthermore, this issue was compounded by the general harsh economic conditions which resulted in decreased loan demand and largely worsening quality of the credit portfolio. After 2013, NPLs have been on the decline for the sector as the country experienced tentative recovery.

The mean CAPRISK for the sector was 6.9%. The lowest ratio was recorded in 2002, 2.4%, whilst within the same year the capital ratio rose to 7.7% as indicated in Figure 3. This drastic increase within the same year could have been due to a new entrant in the market which immediately increased the capital held by the sector. Until the beginning of 2011, the sector's capital risk had been sporadic; afterwards it consistently maintained an upward trajectory until its peak at the end of 2015 at 10.1%. It was found that after the global financial crisis, the sector sought to strengthen its capital position (Central Bank of Barbados, 2011).

OPERISK gave a fairly satisfactory performance of the sector for the period. On average, approximately 60% of the gross earnings of the industry were used to service operating expenses. This meant that approximately 40% was left to service non-operational expenses. This was a fairly consistent indicator for the period with two clear exceptions. In 2010, the cost to income ratio dropped to 30%, which was essentially half of the average for the research period. Conversely, operational risk was its highest for the sixteen years at the end of 2013 with a ratio of 82% as highlighted in Table 1.

With regard to LIQRISK, the statistics revealed that the mean loan to deposits ratio was 63.2% for the period. The sector recorded its highest liquidity with a ratio of 49.2% in the second quarter of 2004. After that quarter, liquidity generally decreased until the end of 2006. This decline in liquidity coincides with the credit boom experienced by the industry post-2004. Thereafter, the ratio experienced a steep decline to reach 55% in 2008 which indicated that liquidity increased concurrently during that time. The loan to deposit ratio increased to its highest level of 75.6% in mid-2012. The reduction in liquidity was influenced by a slowdown in deposits during that time. Since then, the ratio has continuously waned as depicted in Figure 5 which meant upward movement for the sector's liquidity as loan demand continued to be depressed.

INTRISK had a fairly wide range between the maximum and minimum percentage change of net interest margins. The maximum percentage change in net interest margins was 20.2% versus a change of -17.2% for the lowest data point. The variable was fairly volatile as well, with a standard deviation of 7.6% (Table 1).

The sector's CTYRISK indicated that approximately 69.8% of the sector's foreign assets were held with countries whose rating was of high investment grade. The ratio was at its highest level of 97.5% at the beginning of the review period. These exposures overseas trended downwards as time progressed to reach the lowest level of 24.7% recorded in 2012. Central Bank of Barbados (2011) posits that especially after the global financial crisis, commercial banks operating in Barbados sought to withdraw their funds from international markets due to the obvious risk posed. Assets declined sharply due to reduction in holdings in the US, Canadian and Caribbean affiliates, and matured investments were not reinvested. The foreign holdings in US treasury bills were substituted for holdings in their affiliates.

As it relates to the control variables, Table 1 shows that GDPGR has grown at an average of -0.035% over the period, whilst ranging from a minimum of -4.971% to a maximum of 3.052%. Next is INFL which recorded a mean rate of 3.844%. Inflation peaked with a rate of 9.432% whilst having a low of -1.061%. BLR ranged from 7.25% to 10.45% whilst having a mean rate on 8.60% over the sixteen year period. The rate has been fairly consistent over the review period as demonstrated with the low standard deviation of 0.949%. Finally, MSUP achieved a mean log money supply of 14.851 for the research period. MSUP had an increasing trend over the sixteen years which is reflective of fairly continuous sector growth (Figure 10).

5.2 Correlation Matrix

The correlation matrix produced some interesting results. The findings showed statistically significant negative correlation between ROA and CAPRISK, CREDRISK, LIQRISK, OPERISK and MSUP at the 5% significance level as seen in Table 2. Of those relationships only CREDRISK can be described as having a very strong correlation with ROA, with all the other previously mentioned variables having a moderate correlation with ROA. Alternatively, CTYRISK and BLR are the only variables which have a statistically significant positive correlation with ROA. When focusing on the association among independent variables, statistically significant positive correlations exist between CREDRISK and CAPRISK, CREDRISK and LIQRISK, CREDRISK and OPERISK, BLR and CTYRISK, BLR and INFL, INFL and LIQRISK, and finally MSUP and INFL though the associations only range between weak to moderate strength. Statistically significant negative correlations were identified between CTYRISK and CAPRISK, CREDRISK and CTYRISK, LIQRISK and CTYRISK, BLR and CAPRISK, BLR and OPERISK, GDPGR and BLR, INFL and CREDRISK, INFL and CTYRISK, and MSUP and CTYRISK. The levels of association between MSUP and CAPRISK and BLR and CREDRISK were 0.751818 and -0.73557, respectively, and were both statistically significant.

Table 2 Showing Correlation Matrix

_					
	orr	ΔI	2+	\sim	n

Correlation											
Probability	ROA	CAPRISK	CREDRISK	CTYRISK	INTRISK	LIQRISK	OPERISK	BLR	GDPGR	INFL	MSUP
ROA	1										
CAPRISK	-0.571219	1									
	0										
CREDRISK	-0.805266	0.52982	1								
	0	0									
CTYRISK	0.608609	-0.597576	-0.686869	1							
	0	0	0								
INTRISK	-0.20539	0.033087	0.06355	-0.040134	1						
	0.1035	0.7952	0.6179	0.7529							
LIQRISK	-0.544525	0.214781	0.444273	-0.386235	0.068192	1					
	0	0.0883	0.0002	0.0016	0.5924						
OPERISK	-0.477817	0.14709	0.416446	-0.166283	0.024914	0.21103	1				
OI LINON	0.0001	0.2461	0.0006	0.1891	0.8451	0.0942					
DI D	0.57205	0.277045	0.72557	0.40000	0.007676	0.025262	0.200250	4			
BLR	0.57305	-0.377845 0.0021	-0.73557 0	0.46923 0.0001	0.027676 0.8281	0.035262 0.7821	-0.300259 0.0159	1 			
									_		
GDPGR	-0.121376 0.3394	0.07916	0.216662 0.0855	-0.215462 0.0873	0.206895 0.1009	-0.139283 0.2724	0.110628	-0.319725	1		
	0.3394	0.5341	0.0655	0.0073	0.1009	0.2724	0.3842	0.01			
INFL	0.153042	-0.01069	-0.264171	-0.247519	0.060696	0.247898	-0.178468	0.45021	-0.236382	1	
	0.2273	0.9332	0.0349	0.0486	0.6338	0.0483	0.1583	0.0002	0.06		
MSUP	-0.405813	0.751818	0.183698	-0.567741	0.078234	0.057488	-0.064564	-0.08256	0.043561	0.330093	1
	0.0009	0	0.1462	0	0.5389	0.6518	0.6122	0.5166	0.7325	0.0077	

5.3 Model Results
Table 3 showing summary model results

Wasiahila	Cff:-:t	Ctal Famou	. (Durale
Variable	Coefficient	Std. Error	t-Statistic	Prob.
С	0.164927	0.021009	7.850358	0.000000
CREDRISK	-0.044172	0.014932	-2.958248	0.004600
CAPRISK	0.047247	0.017201	2.726778	0.008200
OPERISK	-0.013356	0.003261	-4.096033	0.000100
LIQRISK	-0.030567	0.004617	-6.620140	0.000000
INTRISK	-0.008156	0.002689	-3.032895	0.003700
CTYRISK	-0.003085	0.002154	-1.432509	0.157900
GDPGR	0.000231	0.000178	1.299921	1.199500
INFL	0.000304	0.000115	2.645574	0.010700
BLR	0.001404	0.000393	3.569167	0.000800
MSUP	-0.009040	0.001370	-6.597846	0.000000
R-squared	0.88952			
Adjusted R-squared	0.86867			
F-statistic	42.67120			
Prob(F-statistic)	0.00000			

Table 3 shows the R-squared which indicates the proportion of variability in the dependent variable which is explained by the regression model. As such, the estimated model is responsible for 89% of the variability in ROA, the financial performance measure. Moreover, when the R-squared is adjusted for positive bias 86.9% of variation in ROA is due to the independent variables. When tested at the 5% significance level, the model is also shown to be statistically significant as indicated by the F-statistic of 0 which is less than the p-value 0.05, thus confirming that the regression is highly explained.

With the exception of country risk, all other variables which were used to proxy the risk exposures had a significant influence on financial performance. CAPRISK has the largest impact on the sector's financial performance with a coefficient of 0.047247. The other four risk measures all have a significant negative impact on financial performance, those being CREDRISK (-0.044172), LIQRISK (-0.030567), OPERISK (-0.013356) and INTRISK (-0.008156).

Of the four control variables, three have a significant relationship with ROA. BLR and INFL have a significant positive influence on ROA, doing so with coefficients of 0.001404 and 0.000304, respectively. Contrarily, MSUP has a significant negative impact on financial

performance. GDPGR showed a positive influence on financial performance; however the effect is an insignificant one.

6. DISCUSSION OF FINDINGS

The results show that the proxy for capital risk has the largest influence on the financial performance of Barbados' banking sector. A unit increase in CAPRISK results in an increase in sector ROA by about 0.047, holding all other variables constant. When higher capital ratios are achieved, this lowers the sector's capital risk and results in higher sector financial performance. Demirguc-Kunt and Huizinga (1999) mentioned that larger capital stores resulted in banks pursuing opportunities more aggressively, which meant increased risk taking and better financial performance. This significant positive relationship was anticipated and reflected in studies by Adeusi et al. (2014) and Soyemi et al. (2014). Wood and Brewster (2016) cite the Central Bank of Barbados Financial Stability Report for 2013 which reported that the sector was able to withstand considerable credit risk shocks and remain solvent when the sector was stress-tested to investigate the impact of certain strenuous conditions on the industry. These tests showed that having the safety net of high capital allows Barbadian banks to operate fairly normal despite stressful conditions. This means that in times of crisis, profitability can still be reasonably maintained due to adequate capital stores.

Indeed, the Central Bank of Barbados (2011) highlights that all banks in Barbados are part of regional or international banking groups with substantial excess capital. With this in mind, Barbadian banks can feel confident in their risk taking since there is sufficient capital to withstand adverse shocks.

The second largest risk to Barbadian commercial bank profitability over the review period is credit risk. The regression model indicates that for every unit increase in CREDRISK, ROA decreases by 0.044. This depicts a negative relationship between CREDRISK and ROA, made significant with the p-value 0.0046. This finding is consistent with the researcher's anticipated relationship and corroborates the earlier results of Tafri et al. (2009), Adeusi et al. (2014), Haque and Wani (2015) and Olamide et al. (2015). Although the sector was spared the direct effects of the 2007/2008 financial crisis due to lack of integration with the international financial system, the Barbadian economy still experienced recessionary conditions (Wood and Brewster, 2016). These conditions resulted in diminished loan demand and deteriorating credit quality. These factors negatively affected the NPL ratios. With loans being the main business of banks in Barbados, the situation had a negative impact on the banks' financial performance. Additionally, the decreasing diversification of banks' loan

portfolios would have increased concentration risks, which would negatively affect profitability (Grosvenor and Lowe, 2014).

OPERISK had a significant negative impact on ROA. For every unit increase in OPERISK, profitability declines by 0.013. The negative impact of operational risk on profitability was previously found by Soyemi et al. (2014) and Al-Tamimi et al. (2015). Technology has been advancing rapidly in the sector as a number of new initiatives and improvements have been undertaken over the review period. However, it is generally acknowledged that the cost benefits of some innovations tend to be gathered over the longer term.

The Barbadian commercial banking sector has been long characterised as highly liquid. As it relates to LIQRISK, the loan to deposits ratio, the expected positive impact on ROA was not derived. The LIQRISK has a negative and significant influence on ROA. Demirguc-Kunt and Huizinga (1999) provided a possible explanation for the relationship found. The authors postulate that banks which rely heavily on their deposits for funding are less profitable since using deposits incur higher branching and other expenses. Wood and Brewster (2016) confirmed that at least for 2007 to 2012, commercial banks in Barbados were able to fund more loans from their core deposits. Due to the low priority of this risk in the Barbadian banking sector, risk managers may not have considered the costs associated with using deposits as primary funding for banks.

INTRISK was the least impactful influential risk variable for this study, with a coefficient of -0.008. The negative relationship is at variant to the results obtained by Tafri et al. (2009) and Haque and Wani (2015) who derived positive relationships between interest rate risk and ROA. However, Haque and Wani (2015) posit that as long as changes in interest rates produce deviations in net interest margins which are predictable in size, direction or timing over the business cycle, the risk is not highly ranked. Furthermore, if these changes occur rapidly it becomes more important to quantify and observe the risks. The Central Bank of Barbados had for some time used the setting of certain interest rates as a monetary policy tool. This allowed for interest rate movements to be easily predictable, hence the low impact of the risk on financial performance. Therefore, as the volatility in net interest margins increases, so too does the threat of interest rate risk and the negative impact on profitability which leads to decreases in financial performance.

CTYRISK, the only insignificant risk, has a negative impact on ROA. Such a result was unexpected. A higher ratio signals increased exposure to countries with high credit ratings and logically, this should have led to lower probability of default and therefore increased profitability. One possible argument for the negative impact could be that the performance of

these countries and by extension the entities operating in them slowed due to the global economic downturn. The declining performance of these foreign entities would have depressed the profitability of banks in Barbados.

The control variables do not have as strong an impact on ROA, when compared to the majority of the risk variables. GDPGR was the only insignificant control variable but it corroborated previous studies by having a positive impact on ROA. Flamini et al. (2009) provided some insight to the insignificance of the variable. The authors believe that the negative net effect of fuel prices could have dampened the influence of the GDP variable as it depressed profits.

All other control variables have significant impacts on ROA. The expected positive influence of INFL on ROA was derived and supported previous research by Demirguc-Kunt and Huizinga (1999), Athanasoglou et al. (2005) and Flamini et al. (2009). These authors advanced that such a finding suggests that inflation brings about higher costs for banks and this results in them increasing their rates in order to restrict those heightened costs from exceeding their income.

BLR was also confirmed to have the predicted positive influence on ROA as suggested by Demirguc-Kunt and Huizinga (1999). The authors opined that high real interest rates usually results in higher interest margins and thus profitability.

Finally, the results indicated that MSUP has a significant negative impact on ROA. This result, which was previously obtained by Molyneux and Thornton (1992), is indicative of increasing competition in the sector with a consequential negative impact on profitability.

7. CONCLUSION

This paper examined the impact of risk management on the financial performance of the Barbadian banking sector using quarterly data for the period 2000-2015. Over that period, the sector experienced persistent profits despite being subjected to challenging operating conditions, especially in the latter years of the period.

Banks which make investment in risk management and are better at risk measurement and risk monitoring are more profitable (Drzik 2005; Ariffin and Kassim 2011). Wood and Kellman (2013) posit that commercial banks in Barbados are risk aware and have measures in place to properly measure and monitor their main risk exposures. Based on the findings of this study, risk management does have an influence on the financial performance of Barbados' commercial banking industry. Four of the five proxies for risk have a significant influence on financial performance. The results show that CREDRISK has a significant

negative impact on ROA; thus better credit risk management will reduce losses and improve profitability. CAPRISK has a significant positive influence on ROA and this would have contributed to the sector being able to withstand the credit shocks increasing NPLs, especially during and after the financial crisis. LIQRISK was shown to have a significant negative impact on ROA. The banks need to examine their funding options closely given this result. Alternative sources must be considered since the cost of using deposits for funding has a material impact on their financial performance. Furthermore, alternative uses for deposits should be sought in order to gain higher return on these resources.

Banks need to be more strategic when it comes to introducing new technologies to the sector which admittedly may be difficult as the advancements are rapid. Given the negative impact of OPERISK on ROA, more attention must be paid not only to technology, but to streamlining processes and hiring and retaining highly trained staff. This extra consideration to these areas can contribute to productivity and increase efficiency.

It is therefore necessary that the sector continues to practise prudent risk management and operate with risk management as a crucial part of the banking business, as the impact of risk on financial performance can be significant. The results showed that the influence of the internal factors is generally stronger than that of the external variables considered. As a result, risk managers should first seek to improve their risk management practices in conjunction with monitoring the external environment in order to enhance their profitability. In the future, it would be useful if bank level-data could be used in order to identify firm-specific issues and recommend tailored solutions. The use of aggregate data shrouds the drivers for the established relationships and does not allow for the formulation of practical, bank-specific recommendations.

APPENDICES

Figure $1-Line\ Graph\ showing\ trend\ of\ line\ graph\ of\ financial\ performance\ (ROA)$ from 2000-2015

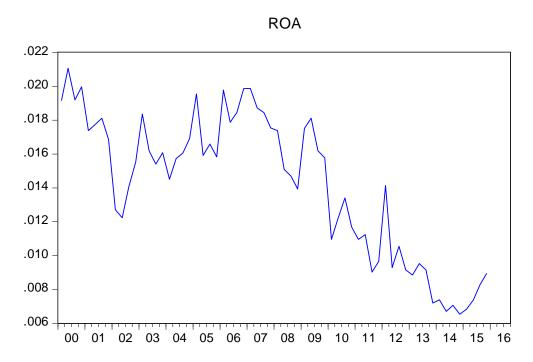


Figure 2 – Line Graph showing trend of non-performing loans ratio (CREDRISK) from 2000-2015

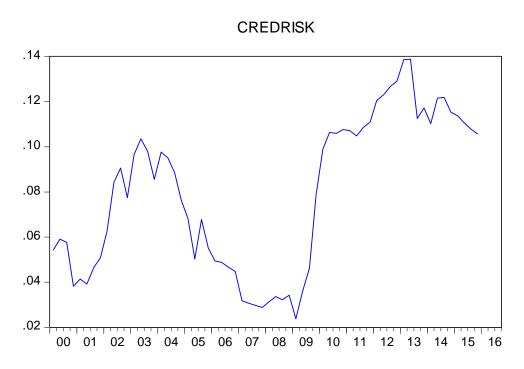


Figure 3 – Line Graph showing trend of the capital ratio, CAPRISK, from 2000-2015 ${\sf CAPRISK}$

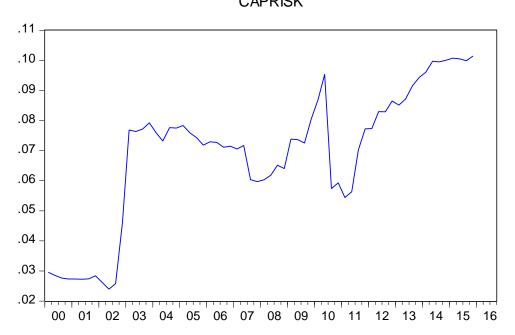


Figure 4 – Line Graph showing trend of cost to income ratio (OPERISK) from 2000-2015

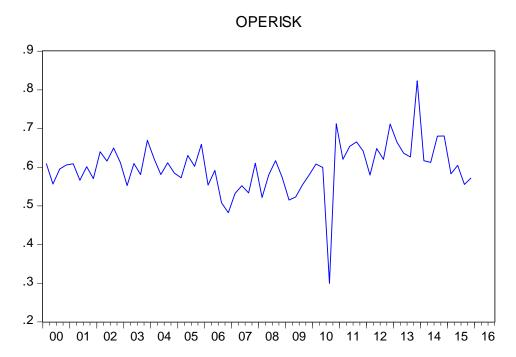


Figure 5 – Line Graph showing trend of loan to deposits ratio (LIQRISK) from 2000-2015

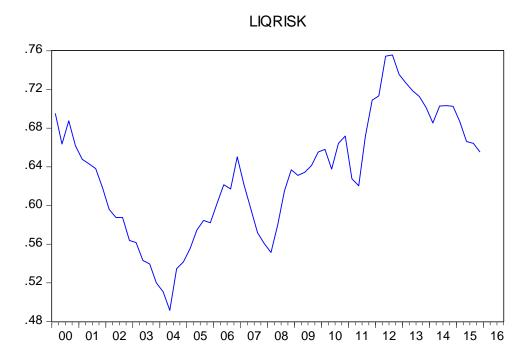


Figure 6 – Line Graph showing trend of percentage change in net interest margin (INTRISK) from 2000-2015

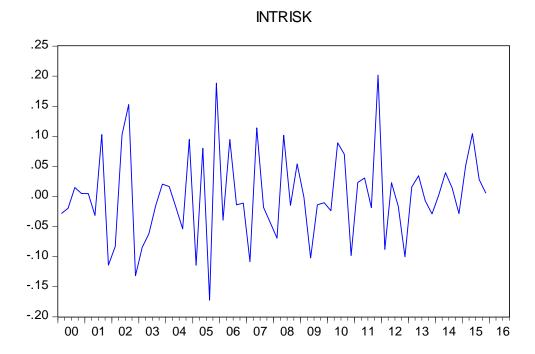


Figure 7 – Line Graph showing the trend in CTYRISK from 2000-2015 ${\sf CTYRISK}$

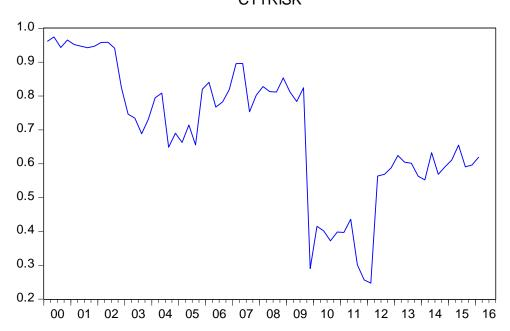


Figure 8 – Line Graph showing the trend in GDPGR from 2000-2015 $$\operatorname{\sc GDPGR}$$

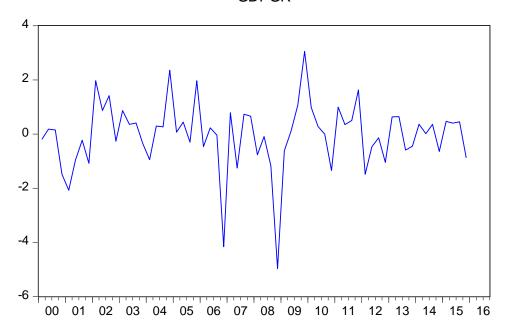
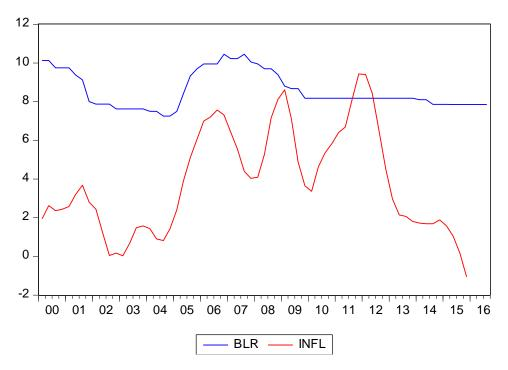
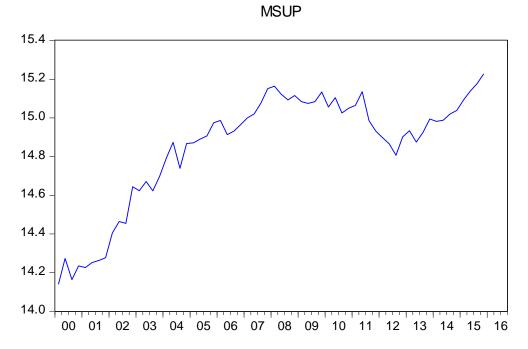


Figure 9 – Line Graph showing the comparison of the trend in BLR and INFL from 2000-2015



 $Figure\ 10-Line\ Graph\ showing\ the\ trend\ in\ log\ money\ supply\ (MSUP)\ from\ 2000-2015$



REFERENCES

Adeusi, S., Akeke, N., Adebisi, O. & Oladunjoye, O., 2014. Risk Management and Financial Performance of Banks in Nigeria. *European Journal of Business and Management*, 6(31), pp. 336-342.

Afriyie, H. & Akotey, J., 2013. Credit Risk Management and Profitability of Rural Banks in the Brong Ahafo Region of Ghana. *European Journal of Business and Management*, 5(24), pp. 24-33.

Al-Tamimi, H., Miniaoui, H. & Elkelish, W., 2015. Financial Risk and Islamic Banks' Performance in the Gulf Cooperation Council (GCC). *Working Paper Series in Business Studies*, 1, University of Sharjah.

Almumani, M., 2013. Impact of Managerial Factors on Commercial Bank Profitability: Empirical Evidence from Jordan. *International Journal of Academic Research in Accounting, Finance and Management Sciences*, 3(3), pp. 298-310.

Ani, W., Ugwunta, D., Ezeudu, I. & Ugwuanyi, G., 2012. An Empirical Assessment of the Determinants of Bank Profitability in Nigeria: Bank Characteristics Panel Evidence. *Journal of Accounting and Taxation*, 4(3), pp. 38-43.

Arrifin, N. & Kassim, S., 2011. *Risk Management Practices and Financial Performance of Islamic Banks: Malaysian Evidence*. Doha: 8th International Conference on Islamic Economics and Finance, Doha: Center for Islamic Economics and Finance.

Athanasoglou, P., Brissimis, S. & Delis, M., 2005. Bank-specific, Industry-specific and Macroeconomic Determinants of Bank Profitability. *Journal of International Financial Markets, Institutions and Money*, 18(2), pp. 121-136.

Banks, E., 2012. Risk Culture: A Practical Guide to Building and Strengthening the Fabric of Risk Management. Basingstoke: Palgrave Macmillan.

Belgrave, A., Craigwell, R. & Moore, W., 2006. Commercial Banks and Credit Unions in Barbados: An Empirical Investigation. In: A. Birchwood & D. Seeteran, eds. *Finance and Real Development in the Caribbean*. St. Augustine: Caribbean Centre for Monetary Studies, pp. 223-236.

Belgrave, A., Guy, K. & Jackman, M., 2012. Industry Specific Shocks and Non-performing Loans in Barbados. *The Review of Finance and Banking*, 4(2), pp. 123-133.

Boahene, S., Dasah, J. & Agyei, S., 2012. Credit Risk and Profitability of Selected Banks in Ghana. *Research Journal of Finance and Accounting*, 3(7), pp. 6-14.

Bourke, P., 1989. Concentration and Other Determinants of Bank Profitability in Europe, North America and Australia. *Journal of Banking and Finance*, 13(1), pp. 65-79.

Central Bank of Barbados, 2011. Financial Stability Report. Bridgetown: Central Bank of Barbados.

Central Bank of Barbados, 2013. Financial Stability Report. Bridgetown: Central Bank of Barbados.

Central Bank of Barbados, 2014. Financial Stability Report. Bridgetown: Central Bank of Barbados.

Central Bank of Barbados, 2015. Financial Stability Report. Bridgetown: Central Bank of Barbados.

Chase, K., Greenidge, K., Moore, W. & Worrell, D., 2005. Quantitative Assessment of a Financial System: Barbados. *IMF Working Paper*, WP/05(76).

Christie-Veitch, C., 2005. *Operational Risk Management Practices and the Role of Capital: A Preliminary Assessment of Three Caribbean Countries.* Bridgetown: Central Bank of Barbados.

Codrington, H. & Coppin, A., 1989. The Financial Structure and the Allocation of Credit in Barbados, 1977-1987. *Social and Economic Studies*, 38(4), pp. 165-179.

Craigwell, R., Moore, W. & Coppin, K., 2005. Financial Innovation and Efficiency in the Barbadian Banking Industry. *Money Affairs*, 18(2), pp. 83-100.

Craigwell, R. & Maxwell, C., 2006. Non-interest Income and Financial Performance at Commercial Banks in Barbados. *Savings and Development*, 30(3), pp. 309-328.

Craigwell, R., Maxwell, C. & Howard, S., 2006. Competitiveness in the Commercial Banking Industry in Barbados. Paper Presented at the 27th Annual Review Seminar, Central Bank of Barbados.

Craigwell, R. & Kaidou-Jeffrey, D., 2012. Lending Behaviour in Different Credit Rationing Environs: A Regime Switching Model for Barbados. *Journal of Eastern Caribbean Studies*, 37(1), pp. 49-73.

Culp, C., 2002. The Art of Risk Management. New York: John Wiley and Sons.

Dawood, U., 2014. Factors Impacting Profitability of Commercial Banks in Pakistan for the Period of (2009-2012). *International Journal of Scientific and Research Publications*, 4(3), pp. 1-7.

Demirguc-Kunt, A. & Huizinga, H., 1999. Determinants of Commercial Bank Interest Margins and Profitability: Some International Evidence. *The World Bank Economic Review*, 13(2), pp. 379-408.

Dionne, G., 2013. *Risk Management: History, Definition and Critiques.* Montreal: Interuniversity Research Centre on Enterprise Networks, Logistics and Transportation.

Downes, D., Lacorbiniere, J. & Naitram, S., 2014. *The Anatomy of the Barbados Recession: Trends, Causes and Comparisons*. Working Paper, Central Bank of Barbados.

Drzik, J., 2005. New Directions in Risk Management. *Journal of Financial Econometrics*, 3(1), pp. 26-36.

Epure, M. & Lafuente, I., 2012. Monitoring Bank Performance in the Presence of Risk. *Barcelona Graduate School of Economics Working Paper Series* No. 613.

Fadun, O., 2013. Risk Management and Risk Management Failure: Lessons for Business Enterprises. *International Journal of Academic Research in Business and Social Sciences*, 3(2), pp. 225-239.

Fatemi, A. & Glaum, M., 2000. Risk Management Practices in German Firms. *Managerial Finance*, 26(3), pp. 1-17.

Flamini, V., McDonald, C. & Schumacher, L., 2009. The Determinants of Commercial Bank Profitability in Sub-Saharan Africa. *IMF Working Paper* 09/15.

Gizaw, M., Kebede, M. & Selvaraj, S., 2015. The Impact of Credit Risk on Profitability Performance of Commercial Banks in Ethiopia. *African Journal of Business Management*, 9(2), pp. 59-66.

Greenidge, K. & Grosvenor, T., 2010. Forecasting Non-performing Loans in Barbados. *Business, Finance and Emerging Economies*, 5(1), pp. 79-108.

Grosvenor, T. & Guy, K., 2013. A Regime Switching Approach to Analysing Bank Non-performing Loans in Barbados. *Central Bank of Barbados Working Paper*, WP/13(7), pp. 1-18.

Grosvenor, T. & Lowe, S., 2014. Developments in Commercial Bank Credit Distribution (1996-2013): Are All Banks the Same?. *Central Bank of Barbados Working Paper*, WP/14(4), pp. 1-25.

Guy, K. & Lowe, S., 2011. Non-performing Loans and Bank Stability in Barbados, *Central Bank of Barbados Economic Review*, XXXV11(3), pp. 77-99.

Hakim, S. & Neaime, S., 2001. *Performance and Credit Risk in Banking: A Comparative Study for Egypt and Lebanon. ERF Working Paper Series*, Working Paper 0137.

Haque, I. & Wani, A., 2015. Relevance of Financial Risk with Financial Performance: An Insight of Indian Banking Sector. *Pacific Business Review International*, 8(5), pp. 54-64.

Haynes, C., 1997. The Evolution of the Financial Sector in Barbados. In: L. Clarke & D. Danns, eds. *The Financial Evolution of the Caribbean Community (1970-1996)*. St. Augustine: Caribbean Centre for Monetary Studies, pp. 143-168.

Hosna, A., Manzura, B. & Juanjuan, S., 2009. *Credit Risk Management and Profitability in Commercial Banks in Sweden*. School of Business, Economics and Law, University of Gothenburg.

Howard, M., 2006. The Economic Development of Barbados. University of the West Indies Press.

Howard, S., 2013. The Evolution of the Barbadian Financial Sector (1996-2008). In: R. Ramsaran, ed. *The Financial Evolution of the Caribbean Community*. St. Augustine: Caribbean Centre of Money and Finance, pp. 182-211.

Howell, R., 2014. *Credit Risk Among Banks Operating in Barbados*. Masters Dissertation, The University of the West Indies, Cave Hill Campus.

Iwedi, M. & Onuegbu, O., 2014. Credit Risk and Performance of Selected Deposit Money Banks in Nigeria: An Empirical Investigation. *European Journal of Humanities and Social Sciences*, 31(1), pp. 1684-1694.

Javaid, S., Anwar, J., Zaman, K. & Ghafoor, A., 2011. Determinants of Bank Profitability in Pakistan: Internal Factor Analysis. *Journal of Yasar University*, 23(6), pp. 3794-3804.

Kithinji, A., 2010. *Credit Risk Management and Profitability of Commercial Banks in Kenya*. School of Business, University of Nairobi, Nairobi.

Kolapo, F., Ayeni, K. & Oke, O., 2012. Credit Risk and Commercial Banks' Performance in Nigeria: A Panel Model Approach. *Australian Journal of Business and Management Research*, 2(2), pp. 31-38.

Li, F., Zou, Y. & Lions, C., 2014. *The Impact of Credit Risk Management on Profitability of Commercial Banks: A Study of Europe.* UMEA School of Business and Economics, UMEA Universitet.

Molyneux, P. & Thornton, J., 1992. Determinants of European Bank Profitability: A Note. *Journal of Banking and Finance*, 16(6), pp. 1173-1178.

Moore, W., Craigwell, R. & Coppin, K., 2003. ATM Usage and Productivity in the Barbadian Banking Sector. *Central Bank of Barbados Economic Review*, 30(1), pp. 17-21.

Moulton, A., 2011. *An Investigation of the Determinants & Forecast Performance of Bank Profits: The Case of Jamaican Banks*. Research and Economic Programming Division, Bank of Jamaica.

Olamide, O., Uwalomwa, U. & Ranti, U., 2015. The Effect of Risk Management on Bank's Financial Performance in Nigeria. *Journal of Accounting and Auditing: Research and Practice*, 2015, pp. 1-7.

Poudel, R., 2012. The Impact of Credit Risk Management on Financial Performance of Commercial Banks in Nepal. *International Journal of Arts and Commerce*, 1(5), pp. 9-15.

Ramos, J., 2000. *Financial Risk Management: A Practical Approach for Emerging Markets.* Washington D.C: Inter-American Development Bank.

Schroeck, G., 2002. *Risk Management and Value Creation in Financial Institutions*. New Jersey: John Wiley and Sons.

Servaes, H., Tamayo, A. & Tufano, P., 2009. The Theory and Practice of Corporate Risk Management. *Journal of Applied Corporate Finance*, 21(4), pp.60-78.

Short, B., 1979. The Relation Between Commercial Bank Profit Rates and Banking Concentration in Canada, Western Europe and Japan. *Journal of Banking and Finance*, 3(3), pp. 209-219.

Smith, C., 1995. Corporate Risk Management: Theory and Practice. *The Journal of Derivatives*, 2(4), pp. 21-30.

Soyemi, K., Ogunleye, J. & Ashogbon, F., 2014. Risk Management Practices and Financial Performance: Evidence from the Nigerian Deposit Money Banks. *The Business & Management Review*, 4(4), pp. 345-354.

Stulz, R., 1996. Rethinking Risk Management. Journal of Applied Corporate Finance, 9(3), pp. 8-24.

Tafri, F., Hamid, Z., Meera, A. & Omar, M., 2009. The Impact of Financial Risks on Profitability of Malaysian Commercial Banks: 1996-2005. *International Journal of Social, Behavioural, Educational, Economic, Business and Industrial Engineering*, 3(6), pp. 1320-1334.

Uwalomwa, U., Uwuigbe, O. & Oyewo, B., 2015. Credit Management and Bank Performance of Listed Banks in Nigeria. *Journal of Economics and Sustainable Development*, 6(2), pp. 27-32.

Wood, A., 1994. Bank Lending to Firms and the Nature of Credit Rationing in Barbados. *Money Affairs*, 7(2), pp. 109-136.

Wood, A., 2012. The Development of the Barbadian Financial System: 1966-1990. *International Journal of Business and Social Science*, 3(6), pp. 61-73.

Wood, A. & Kellman, A., 2013. Risk Management Practices of Barbadian Banks. *International Journal of Business and Social Research*, 3(5), pp. 22-33.

Wood, A. & Brathwaite, N., 2014. An Exploratory Study of the Perceptions and Attitudes of Middle-aged Banking Users in Barbados Toward Innovative Financial Banking Products. *Academy of World Business, Marketing and Management Development Conference Proceedings*, 6(1), pp. 345-363.

Wood, A. & Clement, K., 2015. A Review of the Financial Regulatory Framework in Barbados. *Monetaria*, 3(1), pp. 111-145.

Wood, A. & Brewster, R., 2016. The Impact of the Global Financial Crisis on the Performance of Commercial Banks in Barbados. *Journal of Management and World Business Research*, 13(1), pp. 13-27.

Worrell, D. & Prescod, R., 1983. Development of the Financial Sector in Barbados 1946-1980. *Central Bank of Barbados Economic Review,* 10(7), pp. 9-26.

Yahaya, O., Lamidi, Y., Kutigi, U. & Ahmed, M., 2015. The Correlation Between Risk Management and Organizational Performance: An Empirical Investigation using Panel Data. *Research Journal of Finance and Accounting*, 6(16), pp. 136-146.